

DAE Pumps



# H320H Flooded Suction Pump High Head Slurry Pump

## DAEPUMPS.COM

info@daepumps.com

(760) 821-8112





## H320H Flooded Suction Pump

**Heavy duty, horizontal slurry pumps**. High efficiency transfer of abrasive and high-density slurries with extended wear life and reliable service intervals

#### **FEATURES**

**3" Intake / 2" Discharge** 

642 GPM

Over 285 Ft. Head

27% Chrome White Iron

#### DAE Pumps H320H flooded suction pumps are heavy

**VERSATILE HEAVY-DUTY SOLUTION** 

duty horizontal slurry pumps designed to handle the transfer of abrasive and high-density slurries in mining and heavy industry.

H320H pumps feature a rugged cast iron construction with replaceable wear liners available in 27% chrome white iron, rubber or urethane to suit a wide range of applications, slurry types and consistencies.

The H320H pumps are 2-inch discharge and feature high efficiency performance capable of flow rates up to 642 GPM and a head up to 285ft.

They are designed to be interchangeable with the most common slurry pump footprints used by the mining industry.

H320H pumps are manufactured using the highest quality materials to ensure reliability and extended service life in heavy duty applications. H320H pumps are manufactured with a rugged cast iron outer casing which features reinforcing ribs for excellent high-pressure strength and safety.

#### WEAR LINERS

A range of replaceable wear liners are available in 27% chrome white iron, rubber or urethane to suit the requirements of specific applications and slurry types. Wear liners are easily replaced when required by simply removing the front cover plate bolts and sliding off the front cover. This allows minimal downtime and

#### **IMPELLERS**

The impeller features pump-out vanes on the rear face to prevent recirculation. Impellers are available in 27% chrome white iron or rubber to suit the requirements of the pumped product and are easily accessible by simply removing the front cover plate bolts and sliding off the front cover.

#### **EXTERNAL IMPELLER ADJUSTMENT**

An external impeller adjustment bolt is located under the bearing assembly and is easily accessible. This allows for changes to be made to the impeller clearance to maximize efficiency and service life without removing the front cover plate or disconnecting pipework or the bearing assembly. The system allows quick and simple adjustments to be made to compensate for wear and changes in operating conditions and duty points.

**ODAE** Pumps



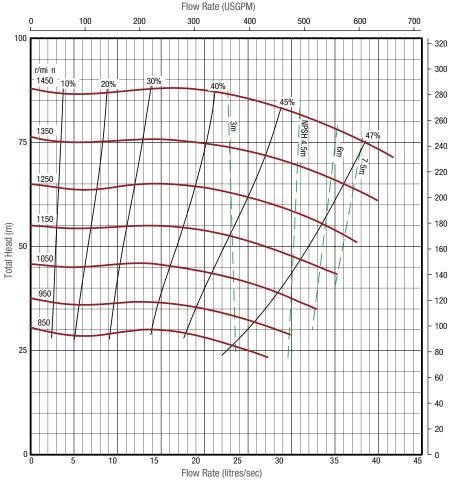
## H320H Flooded Suction Pump

### **Specifications**

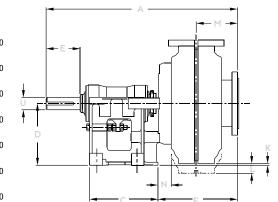
Inlet/Outlet	Max Power	Max Particle Size	Impeller	No. of Vanes	Impeller Material	Impeller / Vane Dia.	Wear Liner Material	
3" / 2"	80HP / 60 kW	1.2" / 31 mm	MDH2147	5	27% Chrome White Iron	19" / 476 mm	27% Chrome White Iron	

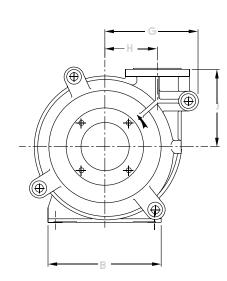
Dimensions (mm)										Weight						
A	B	C	D	Key	E	F	G	н	J	K	L	М	N	U	Metal	
986	492	364	330	18x11	164	389	384	254	368	-	51	203	83	65	750 kg (1,654 lbs)	

## **Pump Curve**



### **Dimensions**





Total Head (feet)

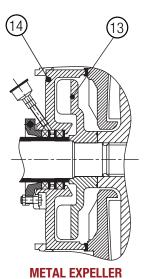
Performance curve is for clean, cold water only. Contact us to discuss pump selections for specific applications.

info@daepumps.com


DAEPUMPS.COM



## Materials Metal Lined Pumps



No.	Part Description	Material Specification						
1	Base	Cast Iron						
2	Shaft	4140 High Tensile Steel*						
3	Bearing Assembly	Timkin (Cast Iron Body)						
4	Shaft Sleeve	420 Stainless Steel						
5	Pump Casing	Cast Iron						
6	Frame Plate Liner	27% Chrome White Iron						
7	Volute Liner	27% Chrome White Iron						
8	Impeller	27% Chrome White Iron						
9	Throat Bush	27% Chrome White Iron						
10	Joint Rings	Rubber						
11	Cover Plate	Cast Iron						
12	Stuffing Box	Cast Iron						
13	Expeller	27% Chrome White Iron						
14	Expeller Ring	Natural Rubber						
	Bolts	Zinc Plated Steel						
	0-rings	Nitrile Rubber						
	Seals	Rubber						



\* Other shaft material options are available.

(760) 821-8112

info@daepumps.com

DAEPUMPS.COM

DAE Pumps